



# AF Series Self Contained Flake Ice Machine - up to 102kg AF 103 AS Flake Ice - residual water content 25%



residual water content 25%



Note: Ice production rate is measured with the water temperature at 10°C and an ambient temperature of 21°C.

- Up to 102kg daily production rate
- 30kg storage bin capacity
- Air cooled version
- Stainless steel auger and freezing cylinder evaporator
- Water in / ice out concept limits excess energy, water and time wastage
- Agion Technology resists the growth of microbes and the development of unpleasant odours
- Simple, reliable electromechanic controls
- Clean alert indicator to clean filter
- Resistant stainless steel exterior
- Easy access front condenser air filter
- External indicator lights to show operation status
- Includes removable air filter, ice scoop, water and drain hose













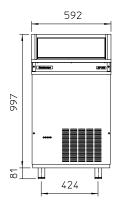


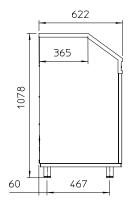


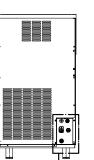


# AF Series Self Contained Flake Ice Machine - up to 102kg

# **AF 103 AS**









#### moffat.com.au

### Australia Moffat Pty Limited

# Victoria/Tasmania

740 Springvale Road Mulgrave, Victoria 3170 Telephone 03-9518 3888 Facsimile 03-9518 3833 vsales@moffat.com.au

# New South Wales

Telephone 02-8833 4111 nswsales@moffat.com.au

#### South Australia

Telephone 03-9518 3888 vsales@moffat.com.au

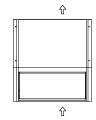
#### Queensland

Telephone 07-3630 8600 qldsales@moffat.com.au

# Western Australia

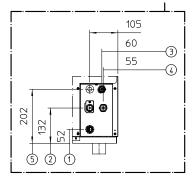
Telephone 08-9413 2400 wasales@moffat.com.au





### UNIT OF MEASUREMENT: mm

- 1. 13/16" OD OVERFLOW DRAIN
- 2. 3/4"- WATER INLET
- 3. 3/4"- WATER OUTLET WATER COOLED UNIT ONLY
- 4. 3/4"- WATER INLET WATER COOLED UNIT ONLY
- 5. CORD SET



90

# Ice production per 24 hours

Ambient temperature / Water temperature

10°C / 10°C	21°C / 10°C	32°C / 21°C
105	102	80

## Dimensions

Width: 592mm Depth: 622mm

Height: 1078mm (including legs)

Nett weight: 68kg Packed weight: 76kg

#### Water consumption

Air cooled version: 3.3 litres per hour

#### Electrical rating

Air cooled version: 230-240V, 1P+N+E, 50Hz, 400W,

10A cordset supplied

No. Circuit wire: 3 Compressor: 900W Energy consumption: 9kWh/hr

Refrigerant type

R404A

# Installation distance from wall

Rear 100mm

Operating requirement air temperature 10-43°C

#### Water connection requirements

Inlet connection: R ¾"
Cold water: 5-38°C
Pressure: 100-500kPa
Water outlet connection: ؾ"

Important Notice:

Models and specifications are subject to change without notice. This spec sheet is meant for commercial purpose only. For technical documentation please refer to our service manuals.



© Copyright Moffat Ltd

