AMXXL-V (VAPOSTOP) - PROFI GLASS AND DISHWASHER



TECHNICAL DATA

Cycle times (*)	52 / 75 / 180 sec. and special cycles
Water consumption	2.0 l/rack
Tank capacity	40 I
Tank heating	2.5 kW
Power supply	400 / 50 / 3N
Booster loading	
Standard	12.4 kW
Alternative	6.2 kW
Total loading	
Standard	16.3 3 x 32 A
Alternative	10.1 3 x 25 A
Wash pump	1.1 kW
Rack size	500 x 500 600 x 500 mm
Loading height	540 mm
Noise level	68 dB (A)
Weight (gross / net)	165 / 144 kg

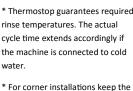
CONNECTIONS	
① Drain hose	2,000 mm ID 20 / OD 25
② Supply hose	2,000 mm R 3/4"
Flow pressure	0.5 bar
Max. supply water temperature	60 °C
Required flow rate	5 I/min
③ Power cord	2,500 mm
Supply hose for	
Detergent	2,000 mm
Rinse aid	2 000 mm

PRODUCT ADVANTAGES

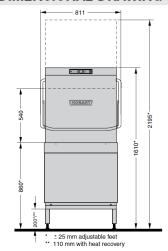
- **VAPOSTOP hood system**: prevents exhaust vapour escaping the hood when the hood is opened. The need for an exhaust canopy is removed (check local Council). No increase in machine height. No additional installation cost or ongoing cleaning
- VISIOTRONIC Control: ensures a simple and intuitive operating with a single button. When the display is activated by a proximity sensor, all the necessary information appears in the large display, in clear text or in the form of symbols
- XL Wash Chamber: the large hood and chamber provide best wash results, e.g. for
 - up to 24 plates/rack
 - up to 8 sheets 600 x 400 mm
 - up to 8 trays 660 x 500 mm
 - up to 2 1/1 GN-boxes
- · Exhaust energy storage: the fully enclosed 4-sided hood keeps steam and energy inside the system: energy saving up to 3 kW/h, less humidity in the kitchen area and better hygienic conditions
- **SENSO-ACTIVE Resource** Management: constantly measures the quality of the wash water and keeps the amount of rinsing needed in each rinse cycle to the minimum in order to guarantee a fully hygienic wash result. This reduces the amount of fresh water used per rinse cycle up to 2.0 I
- Hood-type dishwasher for straight or corner installation
- Normal capacity up to 70 racks/h 1,680 plates / h or 2,520 glasses / h, 140 1/1GN pans / h
- Large chamber with 660x500x540(h) mm usable space
- 6 automatic cycles: short, standard, intensive, starch removal, permanent, hvgiene

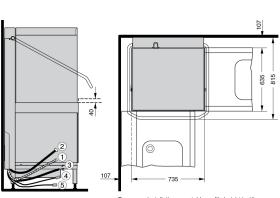
- · CLIP-IN Wash and Rinse Arms: both the wash and rinse arms can be lifted out of the wash chamber and replaced with one hand and without any tools
- ROTOR-X Wash System: separate rotating upper & lower 4-spoke wash arms deliver dynamic wash power
- Filter position sensor: prevents operation without tank strainer
- GENIUS-X² Fine Filter System: advanced filter system with prewash function reduces detergent consumption up to 35%
- Intelligent energy management: the available energy is used continuously. Thus, at a low total loading value the heating time gets reduced
- EASY-CLEAN Concept: blue markings in the machine help the operator to identify the components which require cleaning
- Heat and noise insulated
- Self cleaning program
- Strainer control sensor
- Refill signal for detergent / rinse aid
- USB-Interface for operational data download
- Ready to install equipped with: fill/drain hoses, electrical cable, detergent & rinse aid dispensers, rinse pump, drain pump, back flow preventer (Watermark approved)
- 1-plate rack P-18-12,1-tray rack T-06-09
- 1-cutlery rack C-01-07
- Multi setting: Booster can be reduced from 12.4kW to 6.2kW if connected to hot water

DIMENSIONAL DRAWING



- right side of the machine accessible for service.
- * For machine protection water hardness should not exceed 3°dH. If higher we recommend using a water softener - ask your Hobart representative for assistance.





MADE IN GERMANY