

PRODUCT FEATURES

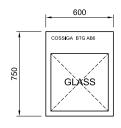
- Deck forced heating
- Single glazed Hinged rear door
- Four adjustable shelves
- Ticket strips on shelves and base

- Undershelf and canopy LED lights
 Sliding front doors optional
 Ambient converted from heated
 Air removal fan installed in ceiling

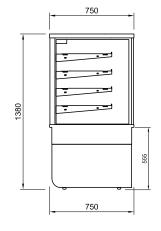
CABINET	ABINET DIMENSIONS & SPECIFICATIONS									
Model		Cabinet		Shelving no.	Shelf length	base tray w x d	Total food units	Display m2		
	Length mm	Depth mm	Height mm				100 x 100			
BTGAB6	600	750	1380	4 + base	495 x 445	540 x 510	100	1.16		

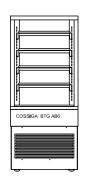
st prior to installation see, installation guidelines, ventillation requirements and drainage options documents

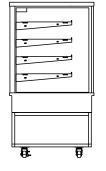
Operating Current	Connection	Voltage	
		50/60 Hertz	
0.3 Amp	10amp lead only	240V	

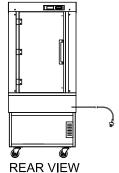


ELECTRICAL POWER











PRODUCT FEATURES

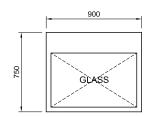
- Single glazed
 Sliding rear doors
 Four adjustable shelves
 Ticket strips on shelves and base

- Undershelf and canopy LED lights
 Sliding front doors optional
 Ambient converted from heated
 Air removal fan installed in ceiling

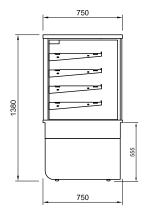
CABINET	Ambient							
Model		Cabinet		Shelving no.	Shelf length	base tray w x d	Total food units	Display m2
	Length mm	Depth mm	Height mm				100 x 100	
RTGAR9	900	750	1380	/ + hase	795 v ///5	8/0 v 510	160	1 86


prior to installation see, installation guidelines, ventillation requirements and drainage options documents *

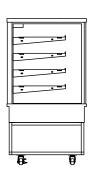
Operating Current	Connection	Voltage
		50/60 Hertz
0.3 Amp	10amp lead only	240V



ELECTRICAL POWER









cossiga



PRODUCT FEATURES

- Single glazed
- Sliding rear doors Four adjustable shelves
- Ticket strips on shelves and base
- Undershelf and canopy LED lights

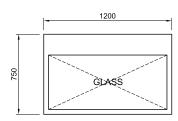
- Sliding front doors optional Ambient converted from heated Air removal fan installed in ceiling

CABINET DIMENSIONS & SPECIFICATIONS

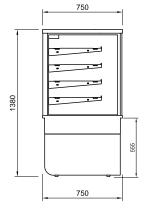
Model	Cabinet		Shelving no.	Shelf length	base tray w x d	Total food units	Display m2	
	Length mm	Depth mm	Height mm				100 x 100	
BTGAB12	1200	750	1380	4 + base	1095 x 445	1140 x 510	231	2.55

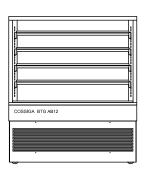
^{*} prior to installation see, installation guidelines, ventillation requirements and drainage options documents

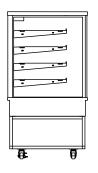
Operating Current	Connection	Voltage
		50/60 Hertz
0.4 Amp	10amp lead only	240V

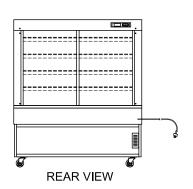


ELECTRICAL POWER









cossiga



PRODUCT FEATURES

- Single glazed
- Sliding rear doors Four adjustable shelves
- Ticket strips on shelves and base Undershelf and canopy LED lights

- Sliding front doors optional Ambient converted from heated Air removal fan installed in ceiling

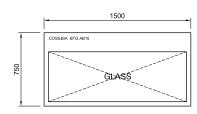
CABINET DIMENSIONS & SPECIFICATIONS

/\	m	hı	\sim	n
-	A I I I	ш	\leftarrow	ш
		\sim 1		

Model		Cabinet		Shelving no.	Shelf length	base tray w x d	Total food units	Display m2
	Length mm	Depth mm	Height mm				100 x 100	
BTGAB15	1500	750	1380	4 + base	1095 x 445	1140 x 510		3.2

^{*} prior to installation see, installation guidelines, ventillation requirements and drainage options documents

Operating Current	Connection	Voltage
		50/60 Hertz
0.5 Amp	10amp lead only	240V



ELECTRICAL POWER

