

PRODUCT FEATURES

- Sliding doors front and rear Single glazed Three adjustable shelves

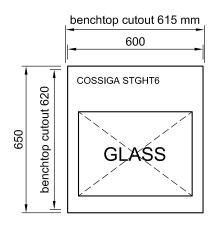
- Ticket strips on shelves and deck
- Undershelf and canopy LED lights Solid glass front optional

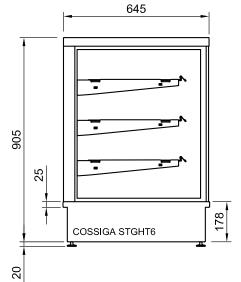
CABINE [*]	T DIME1	NSIONS	Heated 75° factory set point						
Model	Cabinet			Shelving no.	Display m2	Total food units	Operating Current	Connection	Voltage
	Length mm	Depth mm	Height mm			100 X 100 mm			50/60 Hertz
STGHTA	600	450	920	3 + haco	N 74	55	/ A Amn	10amn 3 nin nlug	2/.0\/

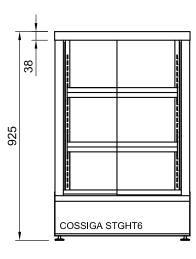
prior to installation see, installation guidelines, ventillation requirements and drainage options documents *

ELECTRICAL POWER

Electrical power cord 2200mm 3 pin 10 amp 1 phase socket required.









PRODUCT FEATURES

- Sliding doors front and rear Single glazed Three adjustable shelves

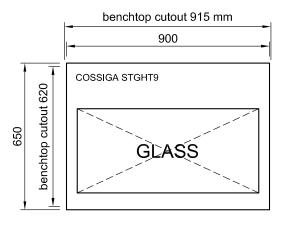
- Ticket strips on shelves and deck
- Undershelf and canopy LED lights Solid glass front optional

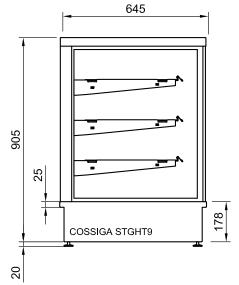
CABINE	T DIME	ISIONS	Heated 75° factory set point						
Model	Cabinet			Shelving no.	Display m2	Total food units	Operating Current	Connection	Voltage
	Length mm	Depth mm	Height mm			100 X 100 mm			50/60 Hertz
СТСЦТО	000	450	020	2 , 6200	1 21	0 /	4 2 Amn	10amn 2 nin nlug	2/0\/

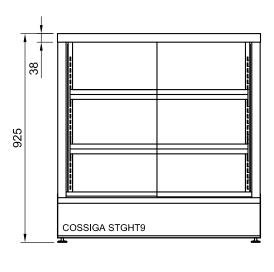
^{*} prior to installation see, installation guidelines, ventillation requirements and drainage options documents

ELECTRICAL POWER

Electrical power cord 2200mm 3 pin 10 amp 1 phase socket required.









PRODUCT FEATURES

- Sliding doors front and rear Single glazed Three adjustable shelves

- Ticket strips on shelves and deck
- Undershelf and canopy LED lights Solid glass front optional

CABINE ⁻	T DIMEN	VSIONS	Heated 75° factory set point						
Model	Cabinet			Shelving no.	Display m2	Total food units	Operating Current	Connection	Voltage
	Length mm	Depth mm	Height mm			100 X 100 mm			50/60 Hertz
CTCUT12	1200	450	020	2 , 6250	0.74	101	7 7 Amn	10ama 2 nin nlug	2/0\/

^{*} prior to installation see, installation guidelines, ventillation requirements and drainage options documents

ELECTRICAL POWER

Electrical power cord 2200mm 3 pin 10 amp 1 phase socket required.

