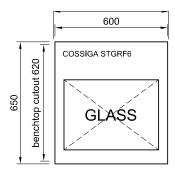


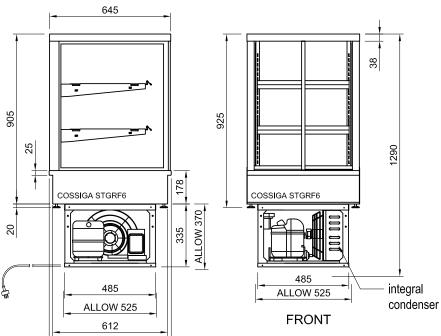
- Deck forced refrigeration
- Sliding doors front and rear Double glazed
- Two adjustable shelves
- Ticket strips on shelves and deck
- Undershelf and canopy LED lights
- Integral condensor
- Self evaporating
- Solid glass front optional

CABINET DIMENSIONS & SPECIFICATIONS Refrigerated 4° factory set point											
Model	Cabinet			Shelving no.	Display m2	Total food units	Refrigerant	Operating Current	Connection	Voltage	
	Length Depth Height mm mm				100 x 100 mm				50/60 Hertz		
TCPEA	400	450	025	2 + h250		55	13/12	/. 7 Amn	10amp 3 pin plug	2/.0\/	

<sup>\*</sup> prior to installation see, installation guidelines, ventillation requirements and drainage options documents

### **ELECTRICAL POWER**





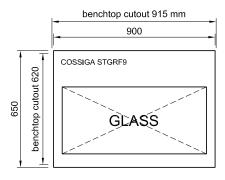


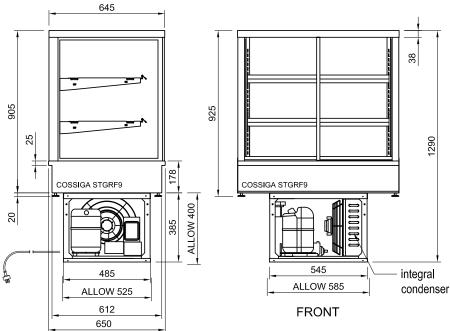
- Deck forced refrigeration
- Sliding doors front and rear Double glazed
- Two adjustable shelves
- Ticket strips on shelves and deck
- Undershelf and canopy LED lights
- Integral condensor
- Self evaporating
- Solid glass front optional

CABINET DIMENSIONS & SPECIFICATIONS Refrigerated 4° factory set point											
Model	Cabinet			Shelving no.	Display m2	Total food units	Refrigerant	Operating Current	Connection	Voltage	
	Length Depth Height mm mm				100 x 100 mm				50/60 Hertz		
TGRF9	900	450	925	2 + hase		84	134a	5 N Amn	10amn 3 nin nlug	24NV	

<sup>\*</sup> prior to installation see, installation guidelines, ventillation requirements and drainage options documents

### **ELECTRICAL POWER**





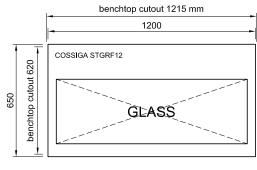


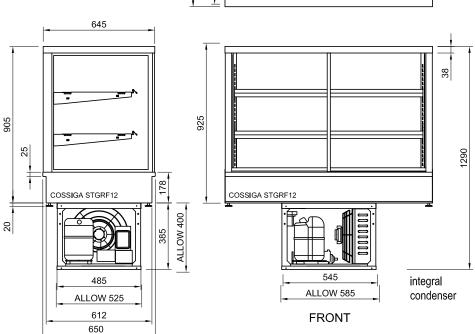
- Deck forced refrigeration
- Sliding doors front and rear
- Double glazed
- Two adjustable shelves
- Ticket strips on shelves and deck
- Undershelf and canopy LED lights
- Integral condensor
- Self evaporating
- Solid glass front optional

CABINET DIMENSIONS & SPECIFICATIONS Refrigerated 4º factory set poin											
Model	Cabinet			Shelving no.	Display m2	Total food units	Refrigerant	Operating Current	Connection	Voltage	
	Length Depth Height mm mm				100 x 100 mm				50/60 Hertz		
TCDE12	1200	450	925	2 + h250		121	13/12	6 8 Amn	10amp 3 pin plug	2/.0\/	

<sup>\*</sup> prior to installation see, installation guidelines, ventillation requirements and drainage options documents

### **ELECTRICAL POWER**







- Deck forced refrigeration
- Sliding doors front and rear
- Double glazed
- Two adjustable shelves
- Ticket strips on shelves and deck
- Undershelf and canopy LED lights
- Integral condensor
- Self evaporating
- Solid glass front optional

CABINET DIMENSIONS & SPECIFICATIONS Refrigerated 4º factory set poin											
Model	Cabinet			Shelving no.	Display m2	Total food units	Refrigerant	Operating Current	Connection	Voltage	
	Length mm	Depth mm	Height mm			100 x 100 mm				50/60 Hertz	
TGRF15	1500	650	925	2 + base		154	134a	7.0 Amp	10amp 3 pin plug	240V	

<sup>\*</sup> prior to installation see, installation guidelines, ventillation requirements and drainage options documents

### **ELECTRICAL POWER**

