



# EC Series Self Contained Gourmet Ice Machines — with Progressive Water Discharge — up to 51kg

ECM 107 AS Medium gourmet cube 20g, Ø30mm x 34mm



Medium gourmet cube 20g, 30mm dia x H 34mm



Note: Ice production rate is measured with the water temperature at 10°C and an ambient temperature of 21°C.

- Up to 51kg daily production rate
- 23kg storage bin capacity
- Air cooled version
- Produces individual transparent Gourmet crystal clear supercubes
- · Hydrocarbons R290 refrigerant gas
- PWD-Progressive water discharge: pumps excess residual water up to a distance up to 15 meters
- Agion Technology resists the growth of microbes and the development of unpleasant odours
- Simple, reliable electromechanic controls
- Horizontal ice evaporator spray-system technology
- Resistant stainless steel exterior
- Front access condenser air filter, removable and washable
- · Routine maintenance visible alarm light on front panel

- Ergonomically designed ice storage access with disappearing door and door closing movement dampening system
- Includes removable air filter, ice scoop, water and drain hose
- Optional adjustable feet available









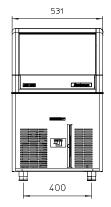


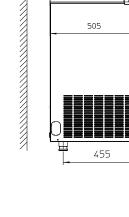


# EC Series Self Contained Gourmet Ice Machines — with Progressive Water Discharge — up to 51kg

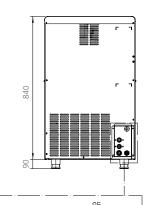
600

#### **ECM 107 AS**





100





#### Australia Moffat Pty Limited

#### Victoria/Tasmania 740 Springvale Road Mulgrave, Victoria 3170 Telephone 03-9518 3888 Facsimile 03-9518 3833

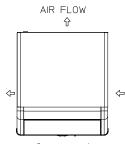
## vsales@moffat.com.au New South Wales Telephone 02-8833 4111 nswsales@moffat.com.au

## South Australia Telephone 03-9518 3888

## vsales@moffat.com.au Queensland

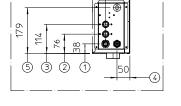
### Telephone 07-3630 8600 qldsales@moffat.com.au

#### Western Australia Telephone 08-9413 2400 wasales@moffat.com.au



#### UNIT OF MEASUREMENT: mm

- 1. 13/16" WATER OUTLET
- 2. 3/4" GAS WATER INLET WATER COOLED UNIT ONLY
- 3. 3/4" GAS WATER INLET
- 4. 3/4" GAS WATER OUTLET WATER COOLED UNIT ONLY
- 5. CORD SET



#### Ice production per 24 hours

Ambient temperature / Water temperature

10°C / 10°C	21°C / 10°C	32°C / 21°C
53	51	43

#### Dimensions

Width: 531mm Depth: 600mm

Height: 930mm (including legs)

Nett weight: 49kg Packed weight: 56kg

#### Water consumption

Air cooled version: 5.2 litres per hour

#### Electrical rating

Air cooled version: 230-240V, 1P+N+E, 50Hz, 580W,

10A cordset supplied

No. Circuit wire: 3 Compressor: 1215W Energy consumption: 10.7kW/hr

#### Refrigerant type

R290

#### Installation distance from wall

Rear 100mm Sides 150mm

Operating requirement air temperature 10-43°C

#### Water connection requirements

Varies Connection: R 3/4"

Cold water: 5-38°C

Pressure: 100-500kPa

Water outlet connection: ؾ"

Important Notice:

Models and specifications are subject to change without notice. This spec sheet is meant for commercial purpose only. For technical documentation please refer to our service manuals.



© Copyright Moffat Ltd

