



EC Series Self Contained Machines – with Progressive Water Discharge – up to 38kg ECM 87 AS Medium gourmet cube 20g, Ø30mm x 34mm



Medium gourmet cube 20g, 30mm dia x H 34mm



Note: Ice production rate is measured with the water temperature at 10°C and an ambient temperature of 21°C.

- Up to 38kg daily production rate
- 19kg storage bin capacity
- Air cooled version
- Produces individual transparent Gourmet crystal clear supercubes
- Hydrocarbons R290 refrigerant gas
- PWD-Progressive water discharge: pumps excess residual water up to a distance up to 15 meters
- Agion Technology resists the growth of microbes and the development of unpleasant odours
- Simple, reliable electromechanic controls
- Horizontal ice evaporator spray-system technology
- · Resistant stainless steel exterior
- Front panel in and out airflow for built-in installation
- Front access condenser air filter, removable and washable



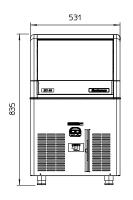
- Routine maintenance visible alarm light on front panel
- Ergonomically designed ice storage access with disappearing door and door closing movement dampening system
- Includes removable air filter, ice scoop, water and drain hose

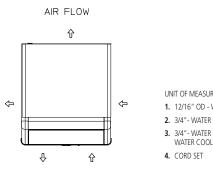






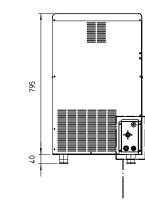
EC Series Self Contained Machines – with Progressive Water Discharge – up to 38kg **ECM 87 AS**

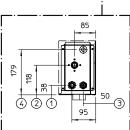




152 600 505









moffat.com.au

Australia Moffat Pty Limited Victoria/Tasmania 740 Springvale Road Mulgrave, Victoria 3170 Telephone 03-9518 3888 Facsimile 03-9518 3833 vsales@moffat.com.au

New South Wales Telephone 02-8833 4111 nswsales@moffat.com.au

South Australia Telephone 03-9518 3888 vsales@moffat.com.au

Queensland Telephone 07-3630 8600 qldsales@moffat.com.au

Western Australia Telephone 08-9413 2400 wasales@moffat.com.au

Ice production per 24 hours

Ambient temperature / Water temperature 10°C / 10°C 21°C / 10°C 3200 / 2100

L			
	40	38	30

Dimensions Wi

Width:	531mm
Depth:	600mm
Height:	835mm (including legs)
Nett weight:	46kg
Packed weight:	53kg

Water consumption

Air cooled version: 7.3 litres per hour

Electrical rating

Air cooled version: 230-240V, 1P+N+E, 50Hz, 520W, 10A cordset supplied

No. Circuit wire: 3 Compressor: 1215W Energy consumption: 8.5kW/hr

Refrigerant type

R290

Installation distance from wall

Rear 100mm Sides 50mm Operating requirement air temperature 10-43°C

Water connection requirements

Inlet connection: R 3/4" 5-38°C Cold water: Pressure: 100-500kPa Water outlet connection: ؾ"

Important Notice:

Models and specifications are subject to change without notice. This spec sheet is meant for commercial purpose only. For technical documentation please refer to our service manuals.



© Copyright Moffat Ltd AN.SM.1801

an Ali Group Company

