specifications



FDM1500i

Food Display Fridge, INTEGRAL

CABINET DIMENSIONS

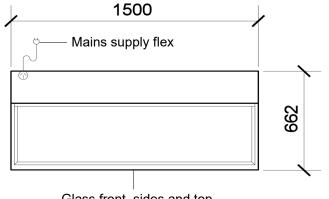
 External
 Internal

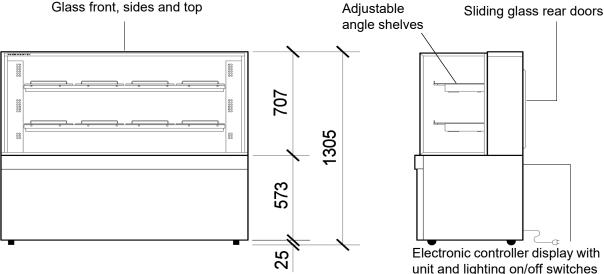
 Height
 1305mm
 800mm

 Width
 1500mm
 1200mm

 Depth
 662mm
 600mm

Floor area 0.99m²
Gross volume 576L





CABINET SPECIFICATIONS

Rear doors 2 double-glazed sliding doors with internal mirror finish Internal door opening size 2 rear door openings: 540mm wide x 630mm high

Shelves 3 shelves (2 adjustable angle): 1230mm wide x 440mm deep

Weight 225 kg Electrical safety climate class 4

Internal lighting 3 x 28 Watt T5 fluorescent tubes (Ø16mm x 1150mm) Daylight 860

Electrical 220-240 Volts a.c. 50 Hz, single phase supply, 3.4 Amp

Temperature range +1° C to +7°C in 32°C ambient

GEMS energy consumption 11.86 kWh/24h

GEMS annual running cost \$1,300 p.a. (@ \$0.30/kWh)

Refrigeration system Integral food display refrigeration unit with electronic controller

Refrigerant R134a / 950g **Nominal capacity** 620 Watts

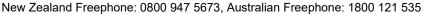
Insulation50mm polyurethane foamDrainageNo plumbing required

SKOPE Industries Limited reserves the right to alter specifications without notice. Copyright © 2007 SKOPE Industries Limited.

PSS0172 Rev 3.2 Jun.2021







Email: skope@skope.com Website: www.skope.com

