GC1UGDSL



CATEGORY

GENERAL COUNTERS & BACK BARS

RANGE

GLASS CHILLER

UNIT

REFRIGERATOR

TYPE

SELE CONTAINE

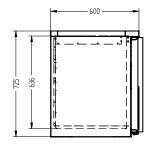
DOORS

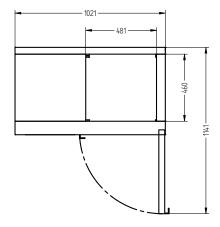
- 1

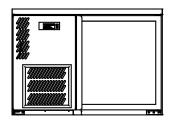












SPECIFICATIO	NS	
CAPACITY - BASKEST/DOOR (NOT INCLUDED)		4 Baskets
TEMPERATURE		1°C / 4°C
SPRING LOAD		YES
DIMENSIONS - W X D X H (ON CASTORS) MM		1021 W x 600 D x 845 H
WEIGHT UNPACKED (KG)		100
STANDARD IN	CLUSIONS ***	
DOOR TYPE		Standard: GD (Glass Door)
FINISH (INTERIOR AND EXTERIOR EXCLUDING REAR AND UNDER)		SS (Stainless Steel)
SPRING LOADING CAGE		1
ELECTRICAL		
POWER SUPPLY		10 amp
FRIDGE MODELS	RUNNING AMPS	3.6
GAS TYPE		
REFRIGERANT	FRIDGE MODELS	R134a

^{***} For **OPTIONS** refer to the current Williams Price Guide