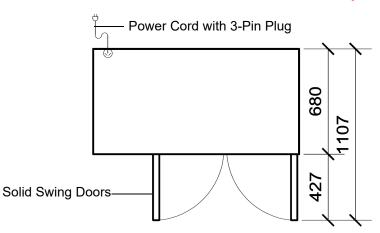
## specifications



### PG250HC-2

# Gen2 Pegasus Horizontal 1/1 INTEGRAL, 2 Door, Fridge

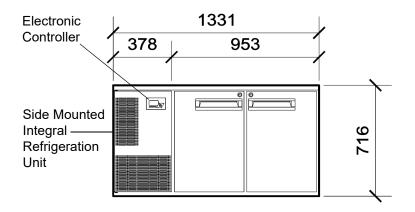


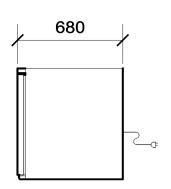


### CABINET DIMENSIONS

	External	Internal
Height	716mm*	570mm
Width	1331mm	833mm
Depth	680mm	545mm
Floor area	$0.90 m^2$	
Gross volume	260L	
Net volume	1541	

<sup>\*</sup> Height excludes castors, legs or optional worktop.





#### **CABINET SPECIFICATIONS**

**Doors** Solid stainless steel, self-closing doors (with key lock) - LH & RH hinged

Internal door opening size 2 door openings: 570mm high x 365mm wide

Shelves Two levels of non-tip, adjustable tray slides and/or shelves per door

Worktop (optional) Optional 35mm stainless steel worktop with 65mm square edged fascia

Weight 130 kg
Electrical safety climate class 5

Internal lighting 1 x 5W T8 LED tube (Ø26 x 360mm) - Door activated

Electrical 230-240 Volts a.c. 50 Hz, 2.46 Amps

Temperature range +1°C to +4°C up to 40°C ambient

GEMS class 5M1

GEMS energy consumption 4.51 kWh/24h

GEMS annual running cost \$495 p.a. (@ \$0.30/kWh)

Refrigeration system Electronic controlled, side mounted, integral refrigeration unit

Refrigerant R134a / 450g

Nominal capacity 447 Watts @ -10°C SST

**Insulation** 60mm thick, high density cyclo-isopentane polyurethane foam

**Drainage** No plumbing required

SKOPE Industries Limited reserve the right to alter specifications without notice. Copyright © 2008 SKOPE Industries Limited



PSS0177 Rev 3.1 Mar. 2021

Email: skope@skope.com Website: www.skope.com