


Two Glass Swing Door SlimLine

Range: BackBar SKOPE ID: SLOO2

Dimensions: 1585 mm (W) × 590 mm (D) × 830 mm (H)*

Capacity: 290 L

* Height with castors is adjustable from 820 to 840.





A glass door under-counter bar fridge designed to merchandise ready-to-serve cold beverages in bars, restaurants, clubs, pubs, and cafés. Engineered to serve cold drinks at 1°C to 4°C (or adjustable up to 15°C) in ambient environments of up to 40°C. Made from powder-coated, galvanised steel with colour options, it can also be upgraded to full stainless-steel construction. The 'frameless' glass doors provide maximum product viewing and are designed for condensation protection in most environments via the double-glazed, argon-filled low-e insulated panels and heated fascia. For high humidity tropical environments heated glass versions are available. The doors and cabinet are fitted with built-in retractable tabs to enable locking via padlock. The built-in LED lights provide optimum merchandising and can be dimmed or timed to turn on and off via a free smartphone app. The fridge uses R290 natural refrigerant for ultra-low energy consumption, low heat discharge and low noise output and can be provided in remote versions. The side-mounted fully removable refrigeration cartridge (with left and right options) is front-breathing and can be removed in line with best practice for safe servicing of flammable refrigerants. The fridge includes a controller that connects to a free app to enable the user to set temperatures and alerts, monitor temperatures and energy, and more. The fridge is certified to all Australian and New Zealand refrigeration and electrical safety standards.







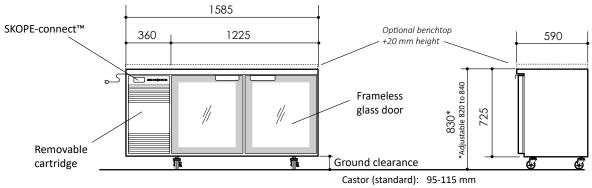


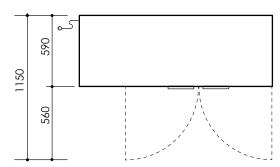












Leg (optional): 130-165 mm Plinth (optional): $0 \, mm$

Cabinet

Туре	SlimLine		
Finish	Powder-coated galvanised steel or stainless steel		
Insulation	Туре	PU foam	
	Thickness (mm)	50	
	Blowing Agent	Cyclo-iso penta	ne (C5H10/C5H12)
Doors	Туре	Glass swing door (double-glazed, low-e, argon-filled)	
	Opening Size	Height (mm)	538
		Width (mm)	511
Chalain a	Four adjustable height powder-coated wire shelves		
Shelving	$4 \times$ outer shelf (547W \times 440D)		
Liahtina*	1 × 16 W dimmable, cool white (5500-6500K) LED strip on cabinet ceiling		

Dimensions[†]

	External	Internal	Packed
Width (mm)	1585	1120	TBC
Depth (mm)	590	475	TBC
Height (mm)	820 to 840 (standard castors) 725 (plinth mount)	545	TBC
Weight (kg)	166		TBC
Capacity (L)	290		
Footprint (m ²)	0.94		

Ventilation (mm) Тор Not required

Facing

Loading

Product Loading		

Sides

32

192

330 ml can * Accessible via the free SKOPE-connect[™] app.

330 ml can

Performance

Product Temperature Range (°C)	1 to 4 (adjustable* from	m 0 to 15)
Maximum Ambient Temperature (°C)	40	
Sound Level (dB(A))	Standard	< 66
Sourid Level (db(A))	Hush Mode*	< 62

Greenhouse and Energy Minimum Standards (GEMS)

Star Rating	9
Product Temperature Class	M1 (-1 to 5°C)
Total Energy Consumption	1.87 kWh/24 h
Annual Running Costs	\$205 (@ \$0.30/kWh)

Electrical

Supply	220-240 volts a.c., 50 Hz, single phase supply
Cord	1.9 power cord with 3-pin, 10 amp plug
Current draw (A)	2.6

Refrigeration

Controller	SCS Connect (SKOPE-connect™ compatible)
System Type	Removable cartridge
Cartridge Weight (kg)	24
Refrigerant/Charge	R290/81 g
Nominal Capacity (W)	650
Heat Rejection (W)	Average 80 Peak 100
Defrost Type	Automatic, off-cycle
Drainage	No plumbing required



SL.2.GSW on the SKOPE website





Not required

600 ml bottle

600 ml bottle

Rear Not required

28

168

[†] Allow for dimensional tolerances when installing the cabinet(s).