
Induction







Buffet Solutions







From around the globe come these quality Yellow Brand Induction Units for the performance conscious.

With unrivalled reliability, high performance and a range to suit all buffet requirements, you can be confident that your needs and those of your customers are met.

Choose from the complete range of Drop In units from 1Kw for warming and holding, to the powerful 5Kw model that caters for the most demanding of cooking tasks. Best of all, these individual Drop In units have the same dimensions for uniform appearance in your buffet.

The Multi-Zone Cooking range offers unique capabilities combined with a smooth quality top and easy to use remote controls.



Y1000NT & Y2000D

Choose the power level to best suit your needs with these two models. The 1000W model is ideal for food that only requires a holding temperature, and hence offers practicality and economy of use. The 2000W model provides more versatility by enabling cooking power as well.

Y2500AD

For robust cooking power, this unit is the answer for high demand, fast performance cooking needs in the busiest environment. Complete with easy to use remote control.


Y1000WCS

The elegant answer for those times when extra capacity is required or the flexibility to move from one location to another for those special functions. Sporting a luxury chrome finish to the stylish legs and support, with easy to use touch controls, this unit will fit into any contemporary situation and perform perfectly when warming and holding is required, complete with chafing dish locator.

YMC-2-2500 & YMC-3-2500 MULTI ZONE

The ultimate answer for any buffet requirement - the Yellow Multi-Zone Series - available in two or three zone versions. Unlike lesser units, these models enable even small containers to be used simultaneously with large pans etc., to maximize efficient use of the heating area. Imagine the benefits of having a range that can offer so much flexibility and still look fabulous dropped-in flush to your benchtops. Each zone offers 2500W of power that can be easily adjusted for holding use via the individual remote controls for each zone. Remote generators provide flexibility and ease of installation.

Built In Cooking





Y3500DDSS

Your chef will thank you for the power and flexibility of this Dual 3500W Built In unit. With quality finish to the stainless surround, and integral generator, this model offers real cooking power in an easy to install unit with electronic remote control.



Y5000DSS

Maximum power and performance set this unit apart. Unrivalled productivity for the busiest kitchens, and welcomed for its quality looks as well. Rugged construction and ease of use make this model welcome in kitchens and buffets where high productivity counts.



Y3500DWSS

A perfect solution for Wok cooking - this model provides high power of 3500W with curved top mounted inside a sturdy stainless frame for easy installation. Complete with easy to use electronic remote, this unit answers the need for almost instant high power heat demanded by this style of cooking.



Table Top Cooking







Y2500TT

The practical answer to portable cooking at its induction best!

This model provides portable power anywhere you need at the touch of a button and twist of the dial. Easy to use and easy on the eye too, with 2500W of cooking power available instantly.

Self contained and easily positioned anywhere, in conference rooms, buffets, kitchens - anywhere you need fast cooking power.

Y3500TT

For more serious cooking power, the 3500W of this quality unit provides the rapid response required in high demand environments. Easily moved, with simple controls and quality construction, your staff and customers will appreciate the versatility of this unit.

Y3500TTW

With class-leading power output, table-top Wok cooking is now possible anywhere it's needed with this remarkable table top unit.

Almost instant heat in a quality stainless steel self-contained unit with easy to use electronic controls. Now you can have great wok cooking just where it's needed.

Specifications and Accessories

MODEL	ОИТРИТ	ELECTRICAL	OVERALL SIZE	CONTROL
DROP-IN:				
Y1000NT	1000W	10A 240V	360x380x100	REMOTE
Y2000D	2000W	10A 240V	360x380x100	REMOTE
Y2500AD	2500W	15A 240V	360x380x100	REMOTE
MULTI-ZONE:				
YMC-2-2500	2500W x2	15A 240V x2*	800x380x66	REMOTE x2
YMC-3-2500	2500W x3	15A 240V x3*	1180x400x66	REMOTE x3
BUILT-IN:				
Y3500DDSS	7200W	30A 240V	450x700x208	REMOTE x2
Y5000DSS	5000W	21A 240V	400x400x160	REMOTE
Y3500DWSS	3500W	15A 240V	385x385x178	REMOTE
TABLE TOP:				
Y2500TT	2500W	15A 240V	328x422x100	INTEGRAL
Y3500TT	3500W	15A 240V	385x520x177	INTEGRAL
Y3500TTW	3500W	15A 240V	385x520x223	INTEGRAL
Y1000WCS	1000W	10A 240V	385x385x100	INTEGRAL



HA6-507 Stainless steel glass top 6.5 L Chafer

*Note: Multi zone units require separate power supply for each generator

High Quality Versatile Induction Accessories

Elegant and classy chafer units are available in two sizes and styles to suit any situation. These chafers offer 'controlled action' hinges and generous handles for optimum ease of use, with a clear window on the top giving easy viewing of the contents. Highest quality polished stainless steel finish combined with the 'stay open' feature will impress your customers. A full range of inserts, both stainless and porcelain, with or without dividers, and spoon holders completes this impressive range to make your buffet a success.







HA5-209 Square Porcelain insert



HA6-521 Stainless steel insert



HA5-012 Spoon Ho<mark>l</mark>dei



HA6-507 Round Chafer




HA6-510 Round Porcelain insert



HA6-511 Divided Porcelain insert



HA6-522 Divided Stainless Insert





FSM (Food Service Machinery) Pty Ltd

Head Office: Unit E6, 63-85 Turner Street, Port Melbourne, Victoria. 3207

T: (03) 8645 2555 F: (03) 8645 2565 E: sales@fsm-pl.com.au W: www.fsm-pl.com.au

OFFICES IN MELBOURME, SYDNEY AND QUEENSLAND SERVICE AND SUPPORT AUSTRALIA-WIDE